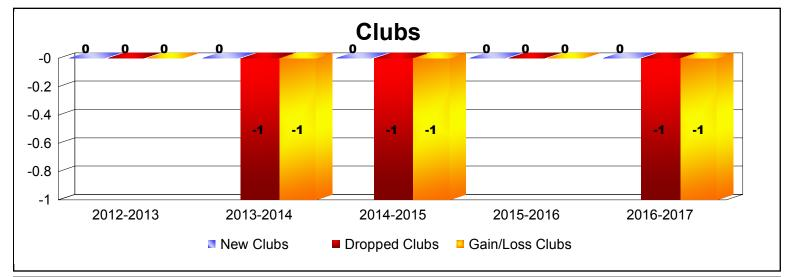
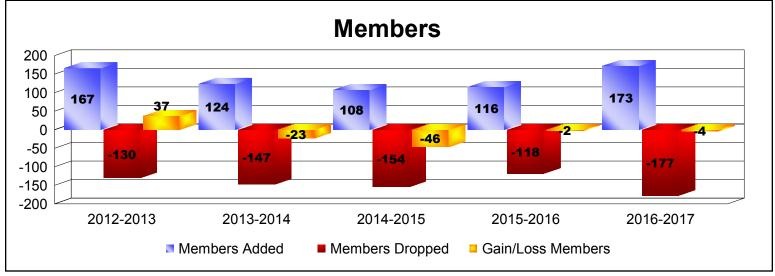
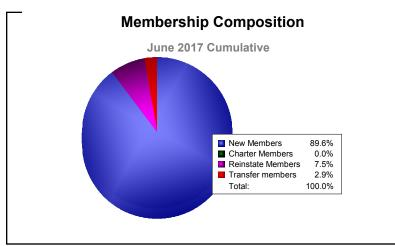
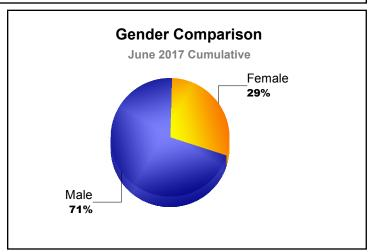
District 9 SW As of June 2017 Cumulative

Year	New Clubs	Dropped Clubs	Gain/ Loss Clubs	New Members	Charter Members	Reinstate Members	Transfer Members	Total Member Added	Total Members Dropped	Gain/ Loss Members
2012-2013	0	0	0	158	1	4	4	167	-130	37
2013-2014	0	-1	-1	111	0	11	2	124	-147	-23
2014-2015	0	-1	-1	99	0	6	3	108	-154	-46
2015-2016	0	0	0	103	0	8	5	116	-118	-2
2016-2017	0	-1	-1	155	0	13	5	173	-177	-4
Average	0	-1	-1	125	0	8	4	138	-145	-8









MBR0065 Page 1 of 1 7/21/2017 12:50:58PM